

Carry on

17 Oct 2022

55.8

September

-2.8

Monthly Change

expanding

slower rate

Expansion levels for New Zealand's services sector eased off in September, according to the BNZ - BusinessNZ Performance of Services Index (PSI).

The PSI for September was 55.8 (A PSI reading above 50.0 indicates that the service sector is generally expanding; below 50.0 that it is declining). This was down 2.8 points from August, but still above the long-term average of 53.6 for the survey.



Kirk HopeCEO, BusinessNZ


BusinessNZ chief executive Kirk Hope said that the survey was still showing ongoing expansion, with the two key sub-indexes of New Activity/Sales (59.2) and New Orders/Business (62.9) remaining in a very healthy position. Stocks/inventories (54.9) pulled back from August, while Employment (50.5) and Supplier Deliveries (49.7) showed little to no change from the previous month.

In line with the overall drop in expansion levels, the proportion of positive comments for September (47.9%) reverted back to being behind the proportion of negative comments. Staffing problems, supply chain disruptions and offshore issues continued to be the key negative influences on businesses surveyed.

BNZ Senior Economist Craig Ebert said that "the composite PCI held together at 54.4 in free-weighted terms, while the GDP weighted composite came in at 55.4, from 58.2 in August. These marry with our view that Q3 GDP increased about 1.0%".

VIEW THE TIME SERIES DATA





Services Landscape

PSI

Broadly speaking, the Performance of Services Index (PSI) stayed strong in September. While its seasonally adjusted result, of 55.8, couldn't match the bumper 58.6 result of August, it kept comfortably above its long-term norm, nonetheless.

Read more

Industry features

While the PSI's industry detail remained varied, a greater majority of it struck an expansive tone in September (based on the unadjusted indices given).

Read more

Comparison/contrast to the QSBO

While the PSI gave a very upbeat message about services growth through the September quarter, this was not quite what respondents to the latest NZIER Quarterly Survey of Business Opinion (QSBO) parlayed.

Read more

Growth implications

Taken at face value – and combined with the slower PMI for September – the latest PSI forms a picture of decent economic expansion for Q3.

Read more





Craig EbertSenior Economist, BNZ

PSI Time Series Table

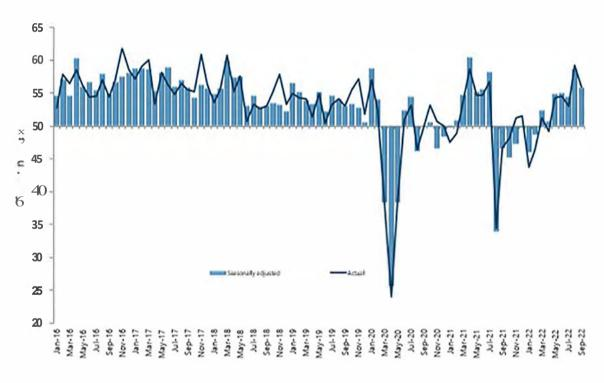
Results are seasonally adjusted.

National Indicies	Sep2021	May2022	Jun 2022	Jul2022	Aug 2022	Sep 2022
BNZ - BusinessNZ PSI	46.6	54.8	54.9	54.4	58.6	55.8
Activity/Sales	43.1	59.1	55.9	54.8	67.5	59.2
Employmem	51.2	48.8	52.7	49.3	50.7	50.5
New Orders/Business	47.8	61.7	61.3	53.7	66.6	62.9
Stocks/Inventories	51.7	54.7	54.0	53.4	59.6	54.9
Supplier Deliveries	41.4	46.0	48.9	47.7	49.7	49.7

VIEW THE PSI TIME SERIES DATA

BNZ - BusinessNZ PSI Time Series

January 2016 - September 2022

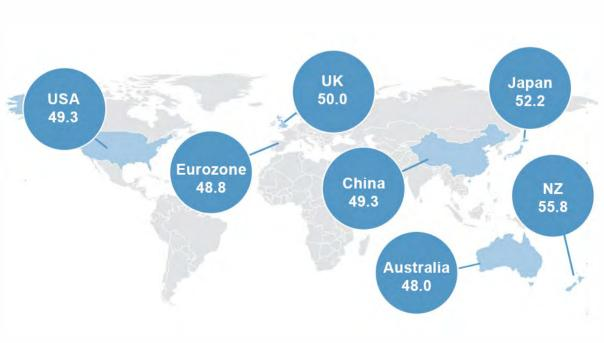


International Results

JP. Morgan Global Manufacturing $\mathsf{PSI}^{^\mathsf{TM}}$

05 Oct 2022

49.7





GDP-Weighted Index

Free-Weighted Index

The seasonally adjusted BNZ – BusinessNZ Performance of Composite Index or PCI (which combines the PMI and PSI) saw the two options for measuring the PCI both show lower levels of expansion in September.

The September GDP-Weighted Index (55.4) decreased 2.8 points from August, while the Free-Weighted Index (54.4) fell 3.1 points.

BNZ - BusinessNZ PCI Time Series

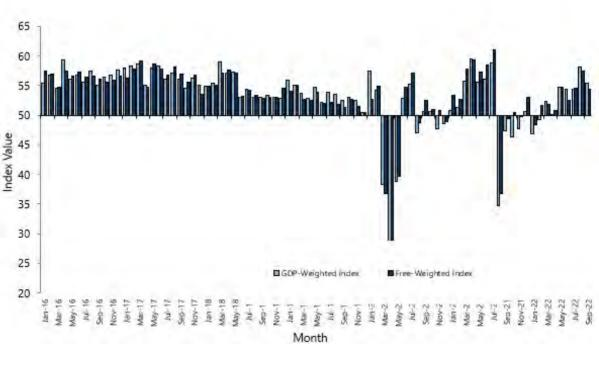
The results are seasonally adjusted.

National Indices	Sep 2021	May 2022	Jun 2022	Jul 2022	Aug 2022	Sep 2022
GDP-Weighted Index	47.4	54.7	54.4	54.4	58.2	55.4
Free-Weighted Index	49.5	54.8	52.5	54.5	57.5	54.4

VIEW THE PSI TIME SERIES DATA

BNZ - BusinessNZ PCI Time Series

January 2016 - September 2022



Sponsor Statement

BNZ is delighted to be associated with the Performance of Services Index (PSI) and BusinessNZ.

This association brings together the significant experience of leading business advocacy body BusinessNZ, and business finance specialist BNZ.

We look forward to continuing our association with BusinessNZ and associated regional organisations, and to playing our part in the ongoing development of the New Zealand service sector.



Media Comment

For media comment, contact:

Kathryn Asare: 04 496 6560

Craig Ebert: 04 474 6799

Technical Comment

For more information or assistance with data interpretation, contact:

Stephen Summers:

ssummers@businessnz.org.nz

Our Contributors

The BNZ - BusinessNZ PSI contains data obtained through BusinessNZ's regional organisations











Services Landscape

17 October 2022

PSI

Broadly speaking, the Performance of Services Index (PSI) stayed strong in September. While its seasonally adjusted result, of 55.8, couldn't match the bumper 58.6 result of August, it kept comfortably above its long-term norm, nonetheless. And, unlike what we saw for the PMI in September, new orders/business persisted not just above the 50 breakeven level but, at 62.9 (from a mammoth 66.6 in August), remained well above trend. Activity/sales (59.2) were also very much on the strong side of normal in September. However, employment (50.5) remained about flat while there were signs that supply was still an issue, in the fact the supplier/deliveries index was stalled at 49.7.

Industry features

While the PSI's industry detail remained varied, a greater majority of it struck an expansive tone in September (based on the unadjusted indices given). Leading the way – for the fourth month running – was Cultural, Recreation & Personal, with a huge 80.0. Relaxed COVID settings and the opened border are clearly reaping ongoing rewards. That said, the index on Accommodation, Cafes & Restaurants slowed to 54.2, from 60.6. Notably, the 64.1 result for Retail Trade accorded with the big gain in September's electronic card transactions. But there was also a curious contrast, in that Wholesale Trade picked up to a hefty 67.5, while Transport & Storage slowed to 37.5.

Comparison/contrast to the QSBO

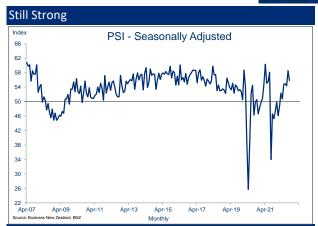
While the PSI gave a very upbeat message about services growth through the September quarter, this was not quite what respondents to the latest NZIER Quarterly Survey of Business Opinion (QSBO) parlayed. The latter suggested a slow patch in Q3 activity and more of the same expected for Q4. The QSBO went on to show that service sector firms were relatively downbeat on the general economic outlook, expected cost and price pressures to persist in size, felt profits were under pressure, had mixed views on investment, but held a decidedly positive view toward employment (amid great ongoing difficulty in finding staff).

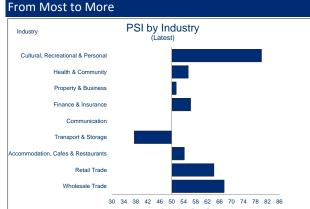
Growth implications

Taken at face value – and combined with the slower PMI for September – the latest PSI forms a picture of decent economic expansion for Q3. The composite PCI held together at 54.4 in free-weighted terms, while the GDP-weighted composite came in at 55.4, from 58.2 in August. These marry with our view that Q3 GDP increased about 1.0%. The composites would also appear to favour the Reserve Bank's expectations, as it mentioned at its October policy meeting that "recent indicators suggest that domestic activity in the September quarter may have been slightly stronger than previously assumed."

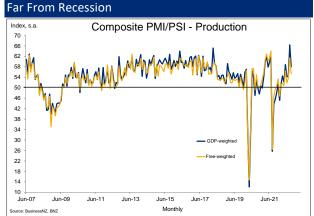
craig ebert@bnz.co.nz











www.bnz.co.nz/research Page 1

Services Landscape 18 July 2022

Contact Details

BNZ Research

Stephen Toplis

Head of Research +64 4 474 6905 **Craig Ebert**

Senior Economist +64 4 474 6799 **Doug Steel**

Senior Economist +64 4 474 6923 **Jason Wong**

Senior Markets Strategist +64 4 924 7652

Nick Smyth

Senior Interest Rates Strategist

+64 4 924 7653

Main Offices

Wellington

Level 4, Spark Central 42-52 Willis Street Private Bag 39806 Wellington Mail Centre Lower Hutt 5045 New Zealand

Toll Free: 0800 283 269

Auckland

80 Queen Street Private Bag 92208 Auckland 1142 New Zealand

Toll Free: 0800 283 269

Christchurch

111 Cashel Street Christchurch 8011 New Zealand Toll Free: 0800 854 854

This document has been produced by Bank of New Zealand (BNZ). BNZ is a registered bank in New Zealand and is only authorised to offer products and services to customers in New Zealand.

Analyst Disclaimer: The Information accurately reflects the personal views of the author(s) about the securities, issuers and other subject matters discussed, and is based upon sources reasonably believed to be reliable and accurate. The views of the author(s) do not necessarily reflect the views of the NAB Group. No part of the compensation of the author(s) was, is, or will be, directly or indirectly, related to any specific recommendations or views expressed.

BNZ maintains an effective information barrier between the research analysts and its private side operations. Private side functions are physically segregated from the research analysts and have no control over their remuneration or budget. The research functions do not report directly or indirectly to any private side function. The Research analyst might have received help from the issuer subject in the research report.

New Zealand: The information in this publication is provided for general information purposes only, and is a summary based on selective information which may not be complete for your purposes. This publication does not constitute any advice or recommendation with respect to any matter discussed in it, and its contents should not be relied on or used as a basis for entering into any products described in it. Bank of New Zealand recommends recipients seek independent advice prior to acting in relation to any of the matters discussed in this publication.

Any statements as to past performance do not represent future performance, and no statements as to future matters are guaranteed to be accurate or reliable.

Neither Bank of New Zealand nor any person involved in this publication accepts any liability for any loss or damage whatsoever which may directly or indirectly result from any advice, opinion, information, representation or omission, whether negligent or otherwise, contained in this publication.

USA: If this document is distributed in the United States, such distribution is by nabSecurities, LLC. This document is not intended as an offer or solicitation for the purchase or sale of any securities, financial instrument or product or to provide financial services. It is not the intention of nabSecurities to create legal relations on the basis of information provided herein.

www.bnz.co.nz/research Page 2